

STAINLESS STEEL SHELVES

## MEEK MIRRORS, LLC

PO Box 11200

Fort Smith, Arkansas 72917-1200 800-643-2533 Fax 479-646-6231

## www.meekmirrors.com

DATE 6/2018


MODEL M3100 M3200 M3400

SHEET NO. 3-01

**Architectural** 

**Specification** 

## M3000 SERIES STAINLESS STEEL SHELVES



Shelves longer than 96" (244cm) will be furnished as two pieces butted together. Custom sizes available.

SPECIFICATION: Shelves shall be Model M3100, M3200 or M3400 as manufactured by Meek Mirrors - Fort Smith, Arkansas

GUARANTTEE: Meek Mirrors gives a one year quarantee on all of their products against defects in workmanship and material.

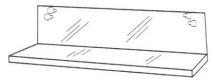
Data is applicable to productions as of the date of this technical data sheet. The manufacturer reserves the right to make changes in design without formal notice.

**INTEGRAL SHELF** M3100 Bright Finish M3110 Satin Finish



SS Integral Shelf which mounts behind both the M1200/1210 angle snap frame and M1100/M1110 angle snap frame. It is constructed from a Type 304. 18 gauge stainless steel with a 1 1/2" backsplash between the top of the shelf and the bottom of the frame, which has a 1/2" hemmed front edge with the corners hand polished.

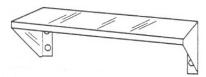
**SKYWAY SHELF** M3200 Bright Finish M3210 Satin Finish



SS Skyway Shelf which mounts behind both the Meek M1200/M1210 angle snap frame and M1500/M1510 channel frame. It is constructed from a Type 304, 18 gauge stainless steel with a 3 1/2" backsplash between the top of the shelf and the bottom of the frame which has a 1/2" hemmed front edge with the corners hand poished.

**SKYLINE SHELF** M3400 Bright Finish

M3410 Satin Finish



The Skyline Shelf mounts independently and is constructed of 18 gauge, Type 304 Stainless Steel, with a 1/2" drop edge, corners hand polished and supported with a heavy triangular brackets.